CS 6220: Data Mining Techniques

Mirek Riedewald

Course Information

Homepage:

- http://www.ccs.neu.edu/home/mirek/classes/20 12-S-CS6220/
- Announcements
- Homework assignments
- Lecture handouts
- Office hours
- Prerequisites: CS 5800 or CS 7800, or consent of instructor
 - No exception for first-year Master's students-based on past experience

Grading

- Homework: 40%
- Midterm exam: 25%
- Final exam: 30%
- Participation: 5%
- No copying or sharing of homework solutions allowed! - But you can discuss general challenges and ideas with others
- Material allowed for exams
 - Any handwritten notes (originals, no photocopies)
 - Printouts of lecture summaries distributed by instructor
 - Nothing else

Instructor Information

- Instructor: Mirek Riedewald (332 WVH)
 - Office hours: TBD
 - Can email me your questions
 - Email for appointment if you cannot make it during office hours
 - For 1-minute questions, just stop by
- TA: none

Course Materials

- No single textbook covers everything at the right level of depth and breadth ...
- · Main textbook: Jiawei Han, Micheline Kamber, and Jian Pei. Data Mining: Concepts and Techniques, 3rd edition, Morgan Kaufmann, 2011
 - 2nd edition should be ok as well - Read it as we cover the material in class
- Other resources mentioned in syllabus
- Consult them whenever the textbook is not sufficient

Course Content and Objectives

- Become familiar with landmark general-purpose data mining methods and understand the main ideas behind each of them
 - Classification and prediction: decision tree, regression tree, Naïve Bayes, Bayesian Belief Network, artificial neural network, SVM, nearest neighbor
 - Ensemble methods: bagging, boosting
 - Frequent pattern mining: frequent itemsets, frequent sequences
 - Clustering: K-means, hierarchical, density-based, highdimensional data, outliers

Course Content and Objectives

- Learn about major concepts and challenges in data mining and how to deal with them
 - Overfitting and the bias-variance tradeoff
 - Evaluating the quality of a classifier or predictor
 - Exponential search space and pruning for pattern mining
 - Pattern interestingness measures
 - Evaluating a clustering
- Gain practical experience in using some of these techniques on real data
 - Choose the right method for the task and tune it for the given data
- Implement aspects of selected techniques

What We Cannot Cover

- Specialized techniques
 - Text mining, genome analysis, recommender systems
- Minor variations of the presented landmark techniques
- Volumes of theoretical and technical results for most techniques
- · Most implementation details

How to Succeed

- Attend the lectures
- Advanced material, not readily found in any single textbook
- Take notes during the lecture
- Helps remembering (compared to just listening)
- Capture lecture content more individually than our handouts
- Free preparation for exams
- Go over notes, handouts, book chapter soon after lecture, e.g., Tue
 - Try to explain material to yourself or friend
 - Reveals if you really understood it
- Helps identify questions early—ask us ASAP to resolve them Look at content from previous lecture right before the next
- lecture to "page-in the context"

How to Succeed

- Ask questions during the lecture
 - There is no "stupid" question
 - Even seemingly simple questions show that you are thinking about the material and are genuinely interested in understanding it
 - Helps you stay alert and makes instructor happy...
- Work on the HW assignment as soon as it comes out

 Time to ask questions and deal with unforeseen problems
 - We might not be able to answer all last-minute questions if there are too many right before the deadline

What Else to Expect?


- Need good programming skills
 - E.g., be able to write algorithm that recursively partitions a set of multi-dimensional data points based on their values in different dimensions
- Tree structures and how to traverse them – Recursion!
- Cost of algorithms in big-O notation
- Fairly basic probability concepts
 - Random variable, joint distribution, expectation, variance, confidence interval, conditional probability, independence
- Basic logic and set operators
 - AND, OR, implication, union, intersection

Introduction

- Motivation: Why data mining?
- What is data mining?
- Real-world example

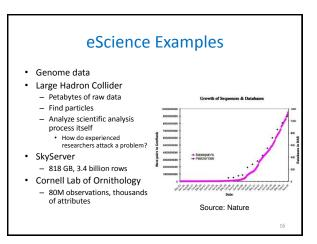
How Much Information?

- Source: <u>http://www2.sims.berkeley.edu/research/projects/ho</u> <u>w-much-info-2003/execsum.htm</u>
- 5 exabytes (10¹⁸) of new information from print, film, optical storage in 2002
 - 37,000 times Library of Congress book collections (17M books)
- New information on paper, film, magnetic and optical media doubled between 2000 and 2003
- Information that flows through electronic channels telephone, radio, TV, Internet—contained 18 exabytes of new information in 2002



eScience

- ...science and engineering data are constantly being collected, created, deposited, accessed, analyzed and expanded in the pursuit of new knowledge. In the future, U.S. international leadership in science and engineering will increasingly depend upon our ability to leverage this reservoir of scientific data captured in digital form, and to transform these data into information and knowledge aided by sophisticated data mining, integration, analysis and visualization tools. (National Science Foundation Cyberinfrastructure Council, 2007)
- Computing has started to change how science is done, enabling new scientific advances through enabling new kinds of experiments. These experiments are also generating new kinds of data – of increasingly exponential complexity and volume. Achieving the goal of being able to use, exploit and share these data most effectively is a huge challenge. (Towards 2020 Science, Report by Microsoft Research, 2006)



Other Examples

- Fraudulent/criminal transactions in bank accounts, credit cards, phone calls
 - Billions of transactions, real-time detection
- Retail stores
 - What products are people buying together?
 - What promotions will be most effective?
- Marketing
 - Which ads should be placed for which keyword query?
 What are the key groups of customers and what defines each group?
- How much to charge an individual for car insurance
- Spam filtering

17

Traditional Analysis: Regression

- Simple linear regression: Y = a + b*X
- Estimate parameters a and b from the data
 - Need to deal with noise, errors
 - Given a set of data points $(X_{i\prime}Y_i)$, find a and b that minimize squared error, i.e., the sum of $(Y_i (a + b^*X_i))^2$
- · Solution exists
- Can also compute confidence intervals

18

Problems?

- More complex functions: Y = F(X₁, X₂,..., X₁₀₀₀)
 - What functional form to choose?
 - Does Y depend on X or log(X) or X^k? What k to choose?
 Which variables interact and how, e.g., include term X₁X₂ or X₁log(X₂) or other?
- How to efficiently search the space of possible functions
- · How to select one functional form over another
- Wrong assumptions => bad predictions
 How do we know we found a good function?
- Expert-driven process, difficult to scale to large complex data

What Is Data Mining?

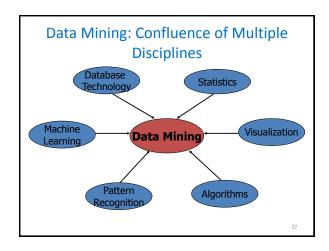
- Statistics + computers
- Extraction of interesting (non-trivial, implicit, previously unknown and potentially useful) patterns or knowledge from a huge amount of data
- Alternative names:
 - Knowledge discovery in databases, knowledge extraction, data/pattern analysis, data archeology, data dredging, information harvesting, business intelligence, etc.

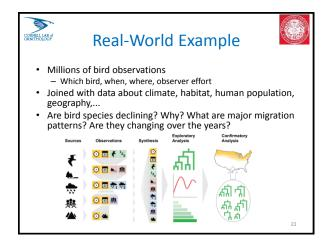
20

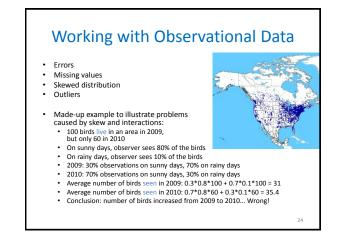
Data Mining Process

19

- Learning the application domain and mining goals
- · Creating a target data set
- Data cleaning and preprocessing (may take most of the effort!)
- Data reduction and transformation
- Choosing functions of data mining: classification, regression, association, clustering
- Choosing the mining algorithm(s)
- Data mining: search for patterns of interest by tuning the algorithm
- Pattern evaluation and knowledge presentation
- Visualization, transformation, removing redundant patterns







Our Approach

- Train a model
 - Function that maps a combination of input values (climate, habitat etc.) to a desired output (e.g., number of birds seen)
- If the models shows good generalization performance, use it as an approximation of reality
 - Use a model that can represent interactions
 - Analyze the model (= pseudo-experiment) to deal with skew

25

- Estimate confidence

Most Important Attributes

- Feature selection: train new model for each subset of attributes

 Very expensive
- Sensitivity analysis: shuffle attribute values, run through model

 Expensive
- Analyze model structure, e.g., records affected by split predicate in tree

 Cheap

