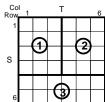
# 1-Bucket-Theta: Map

 Input: tuple x∈S∪T, matrix-to-reducer mapping lookup table s



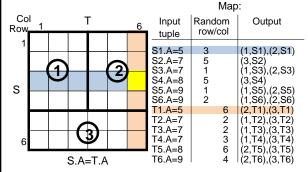
- 1. If  $x \in S$  then
  - 1. matrixRow = random(1, |S|)
  - 2. Forall regionID in lookup.getRegions( matrixRow )
    - 1. Output (regionID, (x, "S"))
- 2. Else
  - 1. matrixCol = random(1, |T|)
  - 2. Forall regionID in lookup.getRegions( matrixCol )
    - 1. Output (regionID, (x, "T"))

227

### 1-Bucket-Theta: Reduce

- Input: (ID, [(x<sub>1</sub>, origin<sub>1</sub>),..., (x<sub>k</sub>, origin<sub>k</sub>)])
- 1. Stuples =  $\emptyset$ ; Ttuples =  $\emptyset$
- 2. Forall (x<sub>i</sub>, origin<sub>i</sub>) in input list do
  - 1. If origin, = "S" then Stuples = Stuples  $\cup \{x_i\}$
  - 2. Else Ttuples = Ttuples  $\cup \{x_i\}$
- joinResult = MyFavoriteJoinAlg( Stuples, Ttuples )
- 4. Output joinResult

# 1-Bucket-Theta Example



	Reduce:					
Reducer X: key 1						
Input: S1, S3, S5 ,S6 T2, T3, T4						
Output: (S3,T2),(S3,T3),(S3,T4)						
Reducer	Y: key 2					
Input: S1, S3, S5, S6 T1, T5, T6						
Output:	(S1,T1),(S5,T6),(S6,T6)					
Reducer Z: key 3						
Input: S2, S4 T1, T2, T3, T4, T5, T6						
Output:	(S2,T2),(S2,T3),					
(S2,T4),(S4,T5)						

234

# Why Randomization?

- Avoids pre-processing step to assign row/column IDs to records
- Effectively removes output skew
- Input sizes very close to target
  - Chernoff bound: due to large number of records per reducer, probability of receiving 10% or more over target is virtually zero
- Side-benefit: join matrix does not have to have |S| by |R| cells, could be much smaller!

# Remaining Challenges

What is the best way to cover all true-valued cells?

And how do we know which matrix cells have value *true*?

236

# **Cartesian Product Computation**

- Start with cross-product S×T
  - Entire matrix needs to be covered by r reducer regions
- Lemma 1: use square-shaped regions!
  - A reducer that covers c cells of join matrix M will receive at least 2·sqrt(c) input tuples

# Optimal Cover for M

- Need to cover all |S|.|T| matrix cells
  - Lower bound for max-reducer-output: |S|.|T|/r
  - Lemma 1 implies lower bound for max-reducerinput: 2-sqrt(|S|-|T|/r)
- Can we match these lower bounds?
  - YES: Use r squares, each sqrt(|S|·|T|/r) cells wide/tall
- Can this be achieved for given S, T, r?

238

# **Easy Case**

- |S|, |T| are both multiples of sqrt(|S|.|T|/r)
- Optimal!

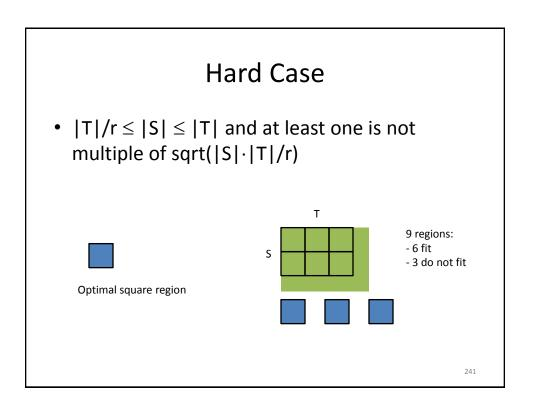


Optimal square region



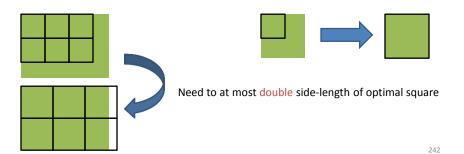
Join matrix (cross-product)

# Also Easy • |S| < |T|/r - Implies |S| < sqrt(|S|·|T|/r) - Lower bound for input not achievable • Optimal: use rectangles of size |S| by |T|/r



### Solution For Hard Case

- "Inflate" squares until they just cover the matrix
  - Worst case: only one square did fit initially, but leftover just too small to fit more rows or columns



# **Near-Optimality For Cross-Product**

- Every region has less than 4-sqrt(|S|·|T|/r) input records
  - Lower bound:  $2 \cdot \operatorname{sqrt}(|S| \cdot |T|/r)$
- Every region contains less than  $4 \cdot |S| \cdot |T|/r$  cells
  - Lower bound:  $|S| \cdot |T|/r$
- Summary: max-reducer-input and max-reduceroutput are within a factor of 2 and 4 of the lower bound, respectively
  - Usually much better: if 10 by 10 squares fit initially, they are within a factor of 1.1 and 1.21 of lower bound!

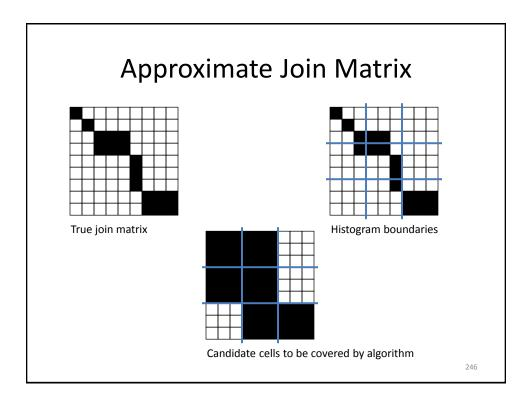
### From Cross-Product To Joins

- Near-optimality only shown for cross-product
- Randomization of 1-Bucket-Theta tends to distribute output very evenly over regions
  - Join-specific mapping unlikely to improve maxreducer-output significantly
  - 1-Bucket-Theta wins for output-size dominated joins
- Join-specific mapping has to beat 1-Bucket-Theta on input cost!
  - Avoid covering empty matrix regions

244

# **Finding Empty Matrix Regions**

- For a given matrix region, prove that it contains no join result
- Need statistics about S and T
- Need simple enough join predicate
  - Histogram bucket: S.A > 8 ∧ T.A < 7</p>
  - Join predicate: S.A = T.A
  - Easy to show that bucket property implies negation of join predicate
- Not possible for "blackbox" join predicates



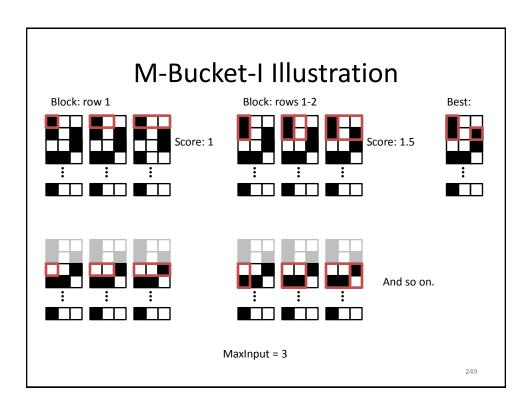
### What Can We Do?

- Even if we could guess a better algorithm than
   1-Bucket-Theta, we cannot use it unless we
   can prove that it does not miss any join results
- Can do this for many popular join types
  - Equi-join: S.A = T.A
  - Inequality-join: S.A ≤ T.A
  - Band-join: R.A  $\epsilon_1 \leq$  S.A  $\leq$  R.A +  $\epsilon_2$
- Need histograms (easy and cheap to compute)

### M-Bucket-I

- Uses Multiple-bucket histograms to minimize max-reducer-Input
- First identifies candidate cells
- Then tries to cover all candidate cells with r regions
  - Binary search over max-reducer-input values
    - Min: 2-sqrt(#candidateCells / r); max: |S|+|T|
  - Works on block of consecutive rows
    - Find "best" block (most candidate cells covered per region)
    - Continue with next block, until all candidate cells covered, or running out of regions

248



### M-Bucket-O

- Similar to M-Bucket-I, but tries to minimize max-reducer-Output
- Binary search over max-reducer-output values
- Problem: estimate number of result cells in regions inside a histogram bucket
  - Estimate can be poor, even for fine-grained histogram
  - Input-size estimation much more accurate than output-size estimation

250

# **Extension: Memory-Awareness**

- Input for region might exceed reducer memory
- Solutions
  - Use I/O-based join implementation in Reduce, or
  - Create more (and hence smaller) regions
- 1-Bucket-Theta: use squares of side-length Mem/2
- M-Bucket-I: Instead of binary search on maxreducer-input, set it immediately to Mem
- Similar for M-Bucket-O

# **Experiments: Basic Setup**

- 10-machine cluster
  - Quad-core Xeon 2.4GHz, 8MB cache, 8GB RAM, two 250GB 7.2K RPM hard disks
- Hadoop 0.20.2
  - One machine head node, other nine worker nodes
  - One Map or Reduce task per core
  - DFS block size of 64MB
  - Data stored on all 10 machines

252

### **Data Sets**

- Cloud
  - Cloud reports from ships and land stations
  - 382 million records, 28 attributes, 28.8GB total size
- Cloud-5-1, Cloud-5-2
  - Independent random samples from Cloud, each with 5 million records
- Synth-α
  - Pair of data sets of 5 million records each
  - Record is single integer between 1 and 1000
  - Data set 1: uniformly generated
  - Data set 2: Zipf distribution with parameter  $\alpha$ 
    - For  $\alpha$ =0, data is perfectly uniform

# Skew Resistance: Equi-Join

- 1-Bucket-Theta vs. standard equi-join algorithm
- Output-size dominated join
  - Max-reducer-output determines runtime

		1-Bucket-Theta		Standard algorithm	
Data Set	Output size (billion)	Output imbalance	Runtime (secs)	Output Imbalance	Runtime (secs)
Synth-0	25.00	1.0030	657	1.001	701
Synth-0.4	24.99	1.0023	650	1.254	722
Synth-0.6	24.98	1.0033	676	1.778	923
Synth-0.8	24.95	1.0068	678	3.010	1482
Synth-1	24.91	1.0089	667	5.312	2489

254

### Selective Band-Join

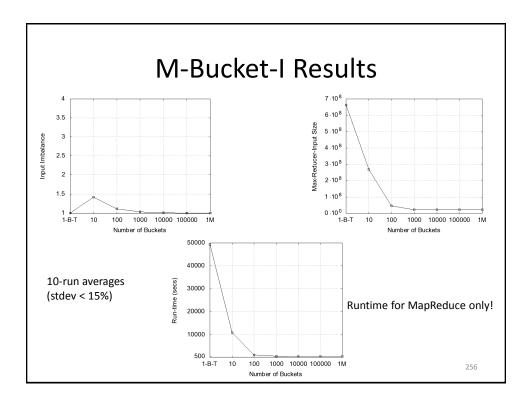
```
SELECT S.date, S.longitude, S.latitude, T.latitude
```

FROM Cloud AS S, Cloud AS T

WHERE S.date = T.date

AND S.longitude = T.longitude AND
ABS(S.latitude - T.latitude) <= 10</pre>

- 390M output vs. 764M input records
- M-Bucket-I for different histogram granularities



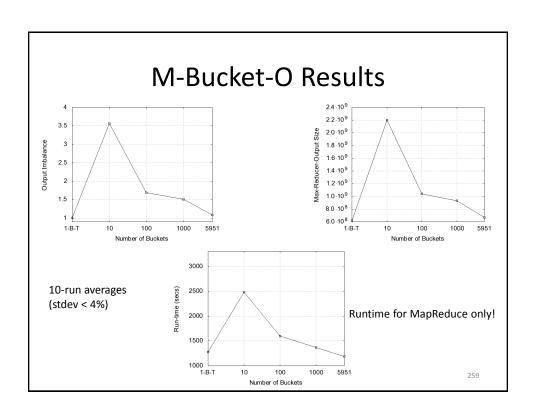
### M-Bucket-I Details

- M-Bucket-I for 1-bucket histogram is improved version of original 1-Bucket-Theta
  - 1-Bucket-Theta might keep reducers idle
- Out-of-memory for 1-bucket and 100-bucket cases
  - Used memory-aware version of algorithm
  - Creates c·r regions for r reducers for smallest integer c that allows in-memory processing
- Input duplication rate: total mapper output size vs. total mapper input size
  - 31.22, 8.92, 1.93, 1.043, 1.00048, 1.00025 for histograms with 1, 10, 100, 1000, 10K, 100k, and 1M buckets

## Not-So-Selective Band-Join

SELECT S.latitude, T.latitude
FROM Cloud-5-1 AS S, Cloud-5-2 AS T
WHERE ABS(S.latitude-T.latitude) <= 2</pre>

- 22 billion output vs. 10 million input records
- M-Bucket-O for different histogram granularities



### M-Bucket-O Details

- M-Bucket-O for 1-bucket histogram is improved version of original 1-Bucket-Theta
- Data set has 5951 distinct latitude values
- Input duplication rate: total mapper output size vs. total mapper input size
  - 7.50, 4.14, 1.46, 1.053, 1.035 for histograms with 1, 10, 100, 1000, and 5951 buckets

260

### M-Bucket-I on Cloud data set (input-size dominated join):

Step	Number of histogram buckets						
	1	10	100	1000	10,000	100,000	1,000,000
Quantiles	0	115	120	117	122	124	122
Histogram	0	140	145	147	157	167	604
Heuristic	74	9	0.8	1.5	17	118	111
Join	49,384	10,905	1157	595	548	540	536
Total	49,458	11169	1423	861	844	949	1373

M-Bucket-O on Cloud-5 data sets (output-size dominated join):

Step	Number of histogram buckets						
	1	10	100	1000	5951		
Quantiles	0	4.5	4.5	4.8	4.9		
Histogram	0	26.2	25.8	25.6	25.6		
Heuristic	0.04	0.04	0.05	0.24	0.81		
Join	1279	2483	1597	1369	1188		
Total	1279	2514	1627	1399	1219		

Detailed cost breakdown

# Summary

- Join model for creation and reasoning about parallel algorithms
- Near-optimal randomized algorithm for output-size dominated joins
- Improved heuristics for popular very selective joins

262

### **Future Directions**

- · Explore broader model applicability
  - Very general model
  - Works for size-skewed joins where one set fits in memory
    - Improves completion time of Map-only implementation
  - Algorithm can be executed sequentially
    - Can tune it to available memory
- Multi-way theta-joins
- Optimizer to select best implementation for given join problem